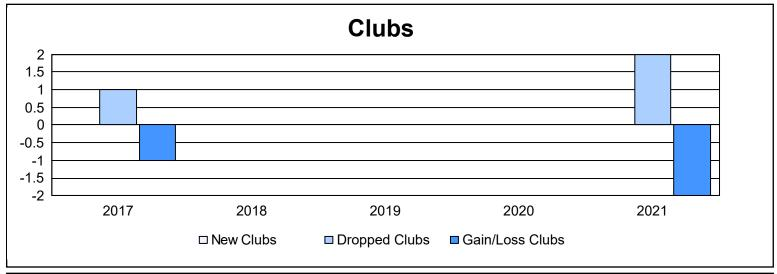
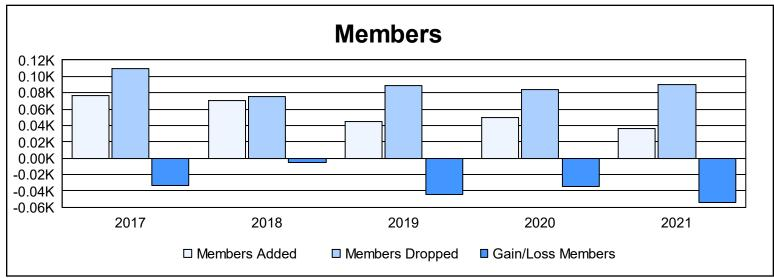
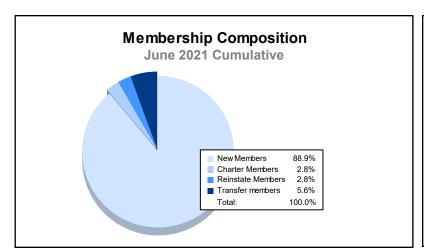
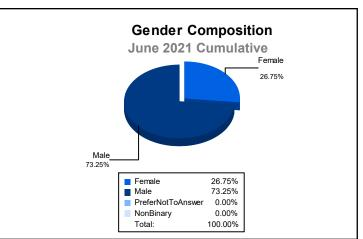
District 5 SW As of June 2021 Cumulative

Year	New Clubs	Dropped Clubs	Gain/ Loss Clubs	New Members	Charter Members	Reinstate Members	Transfer Members	Total Member Added	Total Members Dropped	Gain/ Loss Members
2016-2017	0	1	-1	66	3	3	4	76	109	-33
2017-2018	0	0	0	63	0	6	1	70	75	-5
2018-2019	0	0	0	35	3	4	3	45	89	-44
2019-2020	0	0	0	41	0	7	2	50	84	-34
2020-2021	0	2	-2	32	1	1	2	36	90	-54
Average	0	1	-1	47	1	4	2	55	89	-34









MBR0065 Page 2 of 2 10/7/2021 5:21:59AM